InBody





Accuracy

At its core, the InGrip emphasizes on precision. With accurate results, it enables you to assess your current hand grip strength level and predict future well-being.

Durability

Ensuring the delivery of accurate and precise results even after prolonged use is paramount. Our meticulous design is dedicated to minimizing any margin of error with utmost durability.

Convenience

InGrip offers seamless program integration through Bluetooth wireless communication to interface directly with InBody, Body Composition Analyzer and Data Management Program.

While the Handgrip strength test may seem straightforward, it is one of the most significant biomarkers for predicting your future health.

Muscular strength is a fundamental factor that directly influences one's physical capabilities and serves as a predictive indicator for overall health. Handgrip strength, in particular, strongly correlates with one's overall body strength. This correlation makes the assessment of handgrip strength a practical alternative to gauging overall strength. Moreover, handgrip strength is an economical and convenient method for measuring muscle strength.



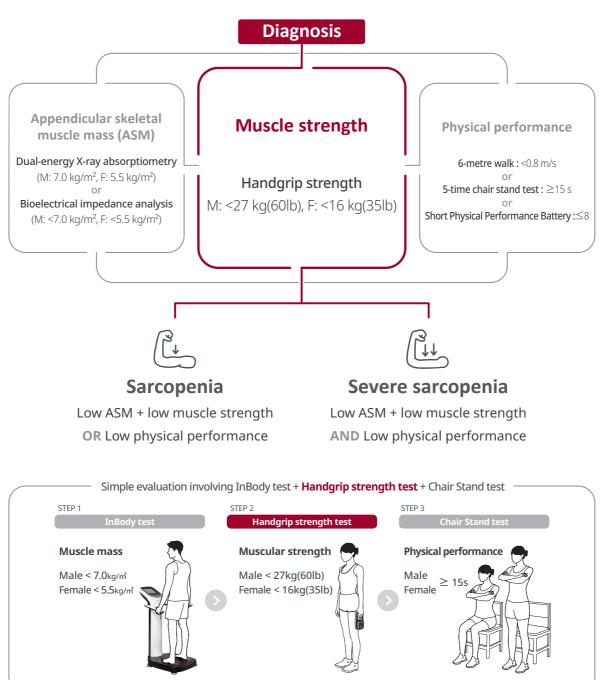
Numerous studies have consistently demonstrated a strong association between handgrip strength and mortality, as well as the prevalence of cardiovascular disease, chronic obstructive pulmonary disease, and various forms of cancer. Ongoing research continues to explore the health implications of handgrip strength. In a notable study on the right, a comprehensive examination tracked the handgrip strength of 500,000 individuals aged 40 to 69 over a span of 7 years in Korea. The study aimed to unveil the connections between grip strength, mortality and increased prevalence in various chronic diseases. 1)

Hand Grip Strength (kg)	-5kg(11lb) decreased		"Weak" Category	
Increase of Prevalence (%)	Female	Male	Female	Male
Mortality	20%	16%	39%	67%
Cardiovascular disease	15%	11%	30%	36%
COPD	20%	15%	45%	38%
Cancer	10%	6%	21%	23%

%Threshold for "weak" handgrip strength: Female <16kg(35lb), Male <26kg(57lb)

Testing handgrip strength, essential in assessing sarcopenia

Sarcopenia is not merely a natural consequence of aging; it is a recognized medical condition. The United States, in 2016, Japan, in 2018, and Korea, in 2021, have each designated Sarcopenia with an official disease classification code, acknowledging its status as a distinct ailment at the national level. One of the essential procedures to diagnose Sarcopenia is a handgrip strength test, which can be effectively conducted using the InGrip.



EWGSOP 2018 Sarcopenia Assessment Algorithm 2)

- 1) Carlos A Celis-Morales. Associations of grip strength with cardiovascular, respiratory, and cancer outcomes and all cause mortality: prospective cohort study of half a million UK Biobank participants. BMJ 2018; 361 doi: https://doi.org/10.1136/bmj.k1651 (Published 08 May 2018)
- 2) Alfonso J.Cruz-Jentoft. Sarcopenia: revised European consensus on definition and diagnosis. Age and Ageing 2019;48: 16-31 doi: 10.1093/ageing/afy169 (Published electronically 24 September 2018)



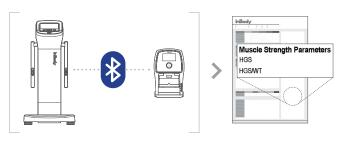
"Handle Guide" for consistent results

Previously, variations in results were common with many handgrip strength dynamometer due to the inconsistency in how users positioned their hands on the handle. This variance occurred because the load was distributed across different points on the handle, impacting the reliability of measurements. To mitigate these discrepancies, the InGrip features a "handle guide". This innovative design ensures that all users can consistently grasp the handle in the same position. Thanks to this integrated "handle guide," every user can measure their handgrip strength by applying force to the handle at the exact same position, effectively minimizing errors in the recorded values.



Wireless communication module

The InGrip is equipped with a wireless communication (Bluetooth) module, enabling seamless integration with other programs. Additionally, it can be seamlessly linked with the InBody, Body Composition Analyzer, unlocking a multitude of potential applications for the future.

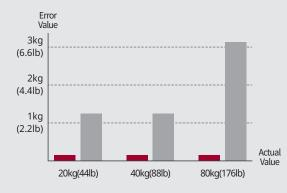


Comparison of accuracy with existing dynamometers made by other companies

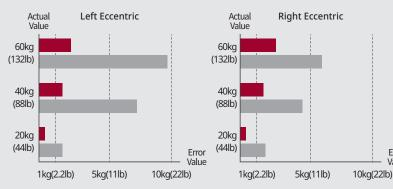
InGrip Other companies' Handgrip Strength Dynamometer

Error

Value



Comparison of Error Range



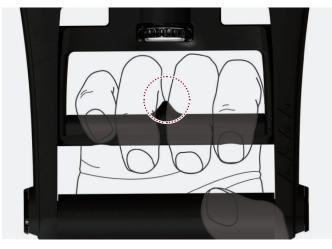
Comparison of measurement error test results according to eccentricity

% This result shows the maximum error through repeated tests.

Load cell sensor for accuracy and durability

The InGrip employs a load cell method, which effectively eliminates hysteresis, a common issue with other strain gauge-based handgrip strength dynamometer. Hysteresis, often caused by "elastic deformation," occurs when a strain gauge dynamometer is used multiple times without allowing sufficient "cool down" time between measurements. This can progressively worsen hysteresis and, consequently, affect the dynamometer's calibration, resulting in inaccurate readings. With continued use of a strain gauge dynamometer, the problem exacerbates, making accurate measurements unattainable.

In contrast, the InGrip, utilizing a load cell method, is immune to hysteresis concerns. Its robust sensor ensures the delivery of accurate measurements over an extended period.



A handgrip strength dynamometer used to predict your health <u>needs to</u> be accurate.

InBody

A handgrip strength dynamometer, utilized for predicting mortality, disease incidents, and assessing muscle strength, must consistently deliver precise results.

To ensure accuracy, the InGrip features a "load cell sensor," a "handle guide," and a "reliability inspection" system.

Ba Ir

See what you're made of

InBody BWA [USA]

TEL: +1-610-348-7745

Webseite: de.inbody.com

Website: inbodyasia.com

E-mail: info@inbodyasia.com

E-mail: erfolg@inbody.com

Website: inbodybwa.com E-mail: bwainquiries@inbody.com

PA 19403

InBody BWA Inc. 2550 Eisenhower Avenue, Suite C 209, Audubon,

InBody Germany [GERMANY] InBody Europe B.V. Niederlassung Deutschland, Mergenthalerallee

15-21, 65760 Eschborn, GERMANY TEL: +49-619-6769-1662 FAX: +49-6196-76916-11

InBody Asia [MALAYSIA & SINGAPORE]

Kuala Lumpur, WP KL 60000 Malaysia TEL : +60-3-7732-0790 FAX: +60-3-7733-0790

InBody Asia Sdn. Bhd. Unit 3A-11, Oval Damansara, 685 Jalan Damansara

InBody

InBody HQ [KOREA]

InBody Co., Ltd. 625, InBody Bldg., Eonju-ro, Gangnam-gu, Seoul 06106 Republic of Korea TEL: +82-2-501-3939 FAX : +82-2-578-5669 Website: inbody.com E-mail: info@inbody.com

InBody China [CHINA]

Biospace China Co., Ltd. 903/904, XingDiPlaza, No.1698 YiShanRoad, Shanghai 201103 China TEL: +86-21-64439705 FAX : +86-21-64439706 Website: inbodychina.com E-mail: info@inbodychina.com

InBody Oceania [AUSTRALIA]

InBody Oceania Pty Ltd. U2/82-86 Minnie Street, Southport, Queensland TEL: +61-7-5681-1900 Website: au.inbody.com Email: oceania@inbody.com

Certifications obtained by InBody

CE 1 6 3 9







InBody Japan [JAPAN]

InBody Japan Inc. Tani Bldg., 1-28-6, Kameido, Koto-ku, Tokyo 136-0071 Japan TEL: +81-3-5875-5780 FAX: +81-3-5875-5781 Website: inbody.co.jp E-mail: inbody@inbody.co.jp

0

InBody UK [UNITED KINGDOM]

11 Phoenix Park, Telford Way, Stephenson Industrial Estate, Coalville LE67 3HB, United Kingdom TEL : +44-1530-569620 Website: uk.inbody.com E-mail: uk@inbody.com

InBody India [INDIA]

InBody India Pvt.Ltd. Unit No. G-B 10, Ground Floor, Art Guild House, Phoenix Market City, L.B.S. Marg, Kurla (West), Mumbai 400070 India TEL : +91-22-6223-1911 Website: inbody.in E-mail: india@inbodv.com

의료기기 제조 및 CE1639 ISO13485 MDSAP U.S patent NAWI ISO9001 Opic-cipo China patent Japan patent Korea patent 풍질 For more details about the patents that we acquired, please visit our website or refer to the patent gazette of intellectual property office of each country.

0

InBody USA [USA]

Website: inbodyusa.com E-mail: info.us@inbody.com

Website: nl.inbody.com E-mail: info.eu@inbody.com

InBody MEXICO [MEXICO]

TEL : +52-55-5025-0147

Website: inbodymexico.com

E-mail: info.mx@inbody.com

(GMP)

CA 90703 USA

Biospace Inc. dba InBody 13850 Cerritos Corporate Dr. Unit C Cerritos,

TEL: +1-323-932-6503 FAX: +1-323-952-5009

InBody Europe B.V. [NETHERLANDS]

InBody Europe B.V. Gyroscoopweg 122, 1042 AZ, Amsterdam,

The Netherlands TEL:+31-20-238-6080 FAX:+31-6-5734-1858

Biospace Latin America S. de R.L. de C.V. Av. Eugenia 197 Piso 1 Ofic 1-B, Col. Narvarte, Benito

Juarez, C.P. 03020, Ciudad de Mexico, Mexico

Handgrip strength	
1~100kg(2.2~220lb)	
± 0.5kg(± 1.1lb)	
0.1kg(0.22lb)	
3-inch VA LCD	
3V Battery (AA type 2EA)	
Wireless communication (Bluetooth5.0)	
Buzzer	
140 (W) X 230 (L) X 50 (H): mm	
Approx. 650g(1.4lb)	
10~40°C(50~104°F), relative humidity 30-75% RH, 70-106kPa	
-10~70°C(14~158°F), relative humidity 10~80% RH, 50~106kPa (No Condensation)	

©2024 InBody Co., Ltd. retains all rights to this publication. IC-ENG-T4-C-240403